# PLCC2 SMD Top View Package LED SMP2-RC, RED



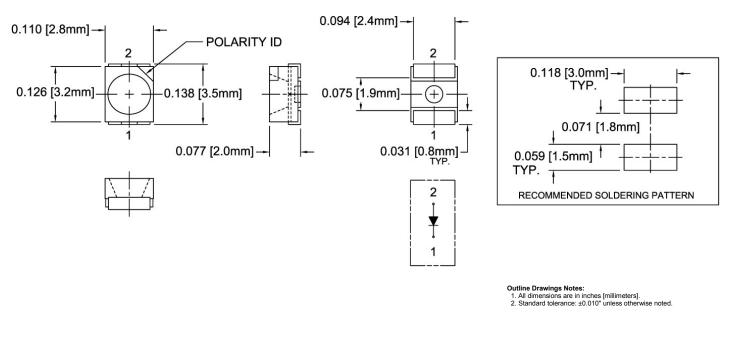
### SMP2-RC

- Industry Standard PLCC2 Footprint
- Low Profile Package
- High Luminous Intensity
- Wide Viewing Angle
- High Power Efficiency

Bivar SMP2 LED is offered in an industry standard PLCC2 package with high luminous intensity and wide viewing angles. The miniature package is ideal for small scale applications such as illumination, general indication, and backlighting. Low power consumption and excellent long life reliability are suitable for battery powered equipment. The robust package is ideal for harsh working environments and can be used in clusters for high luminous applications. Wide variety of color and intensity combinations are available to meet any illumination needs. Bivar SMP2 LED is packaged in standard tape and reels for pick and place assemblies.

Part Number	Material	Emitted Color	Lumen Typ. mcd	Lens Color	Viewing Angle
SMP2-RC	AlGaAs	Red	36	Water Clear	120°

### **Outline Dimensions**





Bivar reserves the right to make changes at any time without notice



#### 

#### Absolute Maximum Ratings

 $T_A = 25^{\circ}C$  unless otherwise noted

Power Dissipation	80 mW
Continuous Forward Current	25 mA
Peak Forward Current <sup>1</sup>	100 mA
Reverse Voltage	5 V
Derating Linear From 25°C	0.4 mA/°C
Operating Temperature Range	-40 ~ +85°C
Storage Temperature Range	-40 ~ +100°C
Lead Soldering Temperature (1.6 mm from body) <sup>2</sup>	260°C
Electrostatic Discharge (HBM)	2000 V

Notes: 1. 10% Duty Cycle, Pulse Width ≤ 0.1 msec.

2. Solder time less than 5 seconds at temperature extreme.

### **Electrical Characteristics**

 $T_A = 25^{\circ}C \& I_F = 20 \text{ mA}$  unless otherwise noted

Emitting Color	-	Forward bltage (V) <sup>1</sup> Recommend Reverse Forward Current (μA) Current (mA) V <sub>R</sub> =5V Wavelength (m			Lumi Intensit <u>y</u>	Viewing Angle 2 ⊖ ½ (deg)				
	ТҮР	MAX	ТҮР	МАХ	MIN	TYP	MAX	MIN	ТҮР	ТҮР
Red	1.85	2.30	20	100	632	640	648	18	36	120

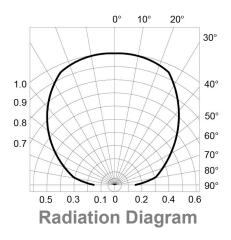
Notes: 1. Tolerance of Forward Voltage : ±0.05V.

2. Tolerance of Dominant Wavelength : ±0.1nm.

3. Tolerance of Luminous Intensity : ±15%.

#### **Directivity Radiation**

 $T_A = 25^{\circ}C$  unless otherwise noted



Bivar reserves the right to make changes at any time without notice.



Typical Electrical / Optical Characteristics Curves

 $T_A = 25^{\circ}C$  unless otherwise noted

Relative Spectrum Emission I<sub>rel</sub> = f (I), T<sub>A</sub> = 25°C , I<sub>F</sub> = 20 mA V(I) = Standard eye response curve

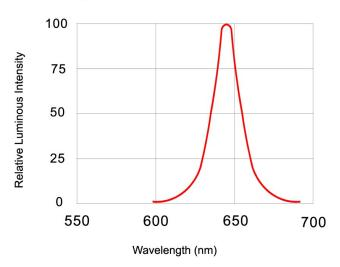


Fig.1 Relative Luminous Intensity vs. Wavelength

Forward Current  $I_F = f(V_F)$  $T_A = 25^{\circ}C$ 

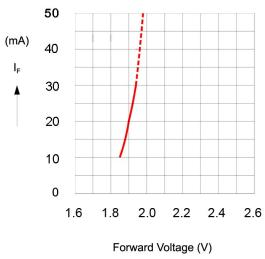
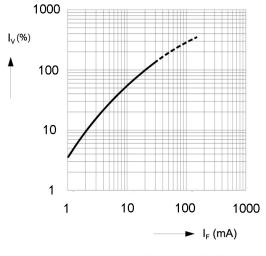


Fig.2 Forward Current vs. Forward Voltage

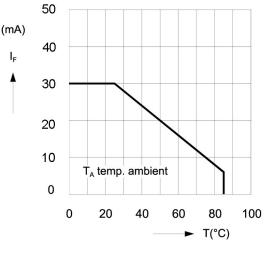
Relative Luminous Intensity  $I_v/I_v$  (20 mA) = f (I<sub>F</sub>)  $T_A = 25^{\circ}C$ 



Forward Current I<sub>F</sub> (mA)



Ambient Temperature vs. Allowable Forward Current



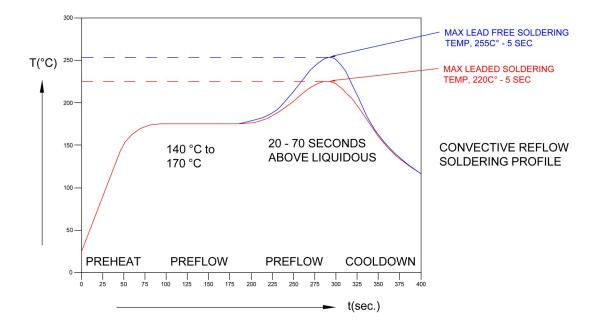
Ambient Temperature T<sub>A</sub> (°C)

Fig.4 Forward Current vs. Ambient Temperature

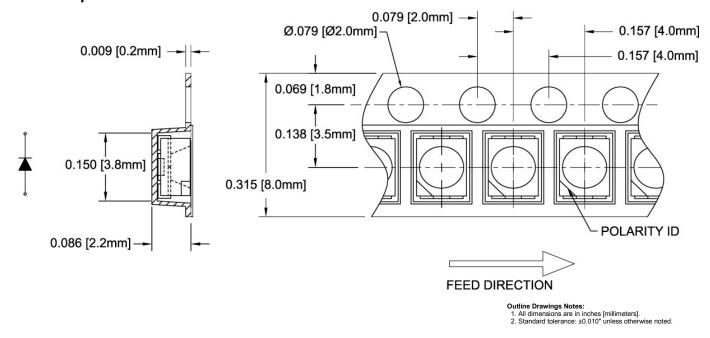
Bivar reserves the right to make changes at any time without notice.



#### **Recommended Soldering Conditions**



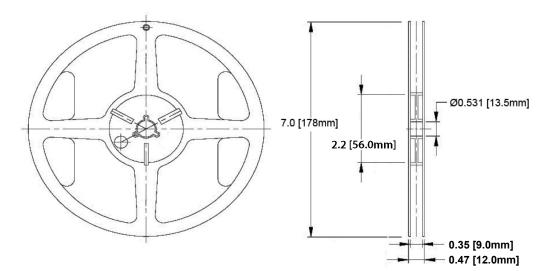
## Tape and Reel Dimensions Note: 2000 pcs/Reel



Bivar reserves the right to make changes at any time without notice

## PLCC2 SMD Top View Package LED SMP2-RC, RED





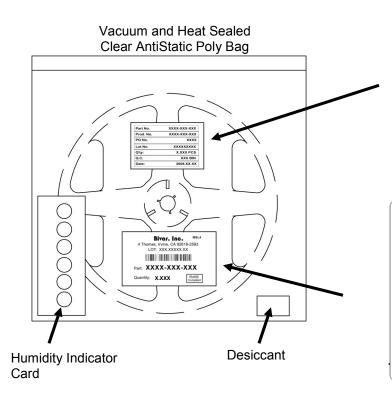
**Outline Drawings Notes:** 

All dimensions are in inches [millimeters].
Standard tolerance unless otherwise noted: X.XXX ± 0.010"

X.XXX ± 0.010 X.X ± 0.1"

### Packaging and Labeling Plan

#### Note: 1 Reel / Bag



XXXX-XXX-XXX
XXXX-XXX-XXX
хххх
XXXXXXXXX
X.XXX PCS
XXX BIN
2008.XX.XX

Internal Quality Control Label

Bivar, Inc.	MSL4				
4 Thomas, Irvine, CA 92618-2593					
LOT: XXX.XXXXX.XX	<				
Part: XXXX-XXX-XXX					
Quantity: X.XXX	RoHS Compliant				

#### **Bivar Standard Packaging Label**

Bivar reserves the right to make changes at any time without notice.